# Introduction to "Benefit Cliffs" aka Marginal Tax Rates



LaDonna Pavetti

June 14, 2022

#### **Defining "Benefit Cliffs"**

- Technical definitions:
  - Marginal tax rate: how benefits change when income increases; can be a slope or a cliff
  - Benefit Cliff: marginal tax rate of 100 percent or more; earnings make a family ineligible for the benefit
- Definitions used in practice:
  - Benefit cliff often is used to refer to the marginal tax rate as well as actual cliffs



#### Why the Interest in "Benefit Cliffs"

- Better understanding of how to best support workers whose earnings fall short of the resources they need to meet their basic needs
- How to better inform benefit recipients about how changes in earnings will impact their benefits
- How to best design economic mobility programs
- Understand the impact of specific policy changes, e.g., an increase in the minimum wage
- Minimize the harm to parents with low incomes who use public benefits to supplement low wages
- Consider tradeoffs between alternative policy choices



#### Why Do "Benefit Cliffs" Exist

- Marginal tax rates from benefit phase-downs result from the interaction between two broadly agreedupon policy goals:
  - (1) providing needed assistance to individuals and families who face difficulties making ends meet, and
  - (2) cost/funding constraints
- Any serious discussion of "benefit cliffs" must grapple with the fundamental tension between providing adequate help to those in need at a reasonable cost and avoiding high marginal rates



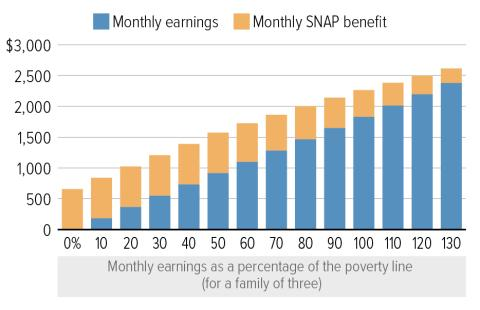
#### **Key Facts About Benefit Cliffs**

- Most public benefits phase out gradually; many families don't experience benefit cliffs, but they may experience a loss of benefits
- Most "benefit cliff" analyses consider benefits on an annual basis, but families usually budget on monthly basis
- The impact of marginal tax rates is highest for families that participate in multiple public benefit programs, but some key programs like housing and child care reach few eligible families
- Marginal tax rates often are highest for families with incomes around and above the federal poverty line (FPL)



# Most Public Benefits Phase Out Gradually: SNAP

#### SNAP Benefits Gradually Phase Out as Earnings Rise

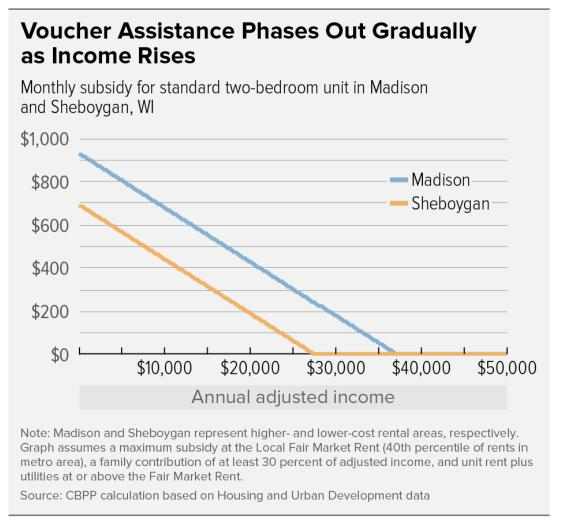


Note: This chart shows the phase-out for a family of three with earned income who claims the \$177 standard deduction and the 20 percent earned income deduction, and who has \$1,186 in monthly shelter costs (the median value for working households of three with children that have incomes at or above 100 percent of poverty based on the fiscal year 2019 SNAP Household Characteristics data, inflated to 2022 dollars).

Source: CBPP calculations based on fiscal year 2022 SNAP federal benefit parameters and fiscal year 2019 SNAP household characteristics data



# Most Public Benefits Phase Out Gradually: Housing





### Example: \$2000 increase in earnings impact on marginal tax rate

- Study completed by ASPE (HHS)
  - SNAP+EITC+CTC+Medicaid/CHIP: 42%
  - Add housing: 63%
  - For families receiving child care assistance:
    - 35% if income is between 50-99% of FPI
    - 67% if between 100-149% of FPL



### What Can States/Localities Do to Minimize Benefit Cliffs?

- Child care: find the optimum eligibility cutoff and co-pays
- Temporary Assistance for Needy Families: increase benefit levels and redesign earned income disregards
- State Earned Income Tax Credits: adopt optimum policies; don't have to mirror the federal
- SNAP: adopt categorical eligibility
- Special state-or privately-funded benefit payments: additional payments to offset the loss of federally-funded benefits
- Education: provide recipients with information specific to their situation to help them make informed choices



### Current Opportunities to Make Federal Changes to Address Benefit Cliffs

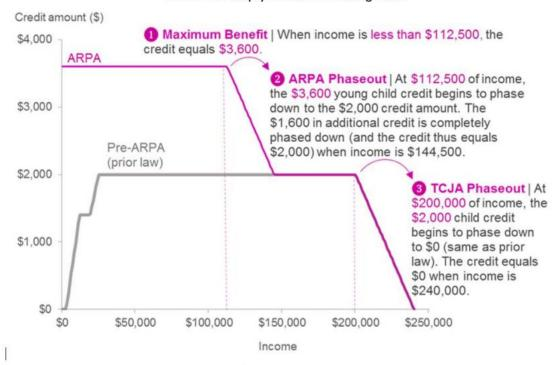
- **CTC.** Make the full CTC available to children in families with no or very low incomes
- Child Care. Expand child care funding
- Medicaid. Close the Medicaid coverage gap, i.e., implement Medicaid expansion in all states
- **Health Insurance.** Extend the expansion in the Premium Tax Credits from the Rescue Plan



### Policy Changes Can Make a Difference: CTC Expansion Example

Figure 1. Child Credit Amount by Income in 2021 Before and After ARPA

Unmarried Taxpayer with One Young Child



Sources: CRS calculations based on Internal Revenue Code §24 and P.L. 117-2.

**Notes:** A stylized example assuming the taxpayer has one qualifying child and all income is earned income, with no other sources of income and no above-the-line deductions claimed. Unmarried taxpayers with child credit-qualifying children are assumed in this example to file as head of household. For more examples, see CRS Insight IN11613, The Child Tax Credit: Temporary Expansion for 2021 Under the American Rescue Plan Act of 2021 (ARPA; P.L. 117-2).



#### LaDonna Pavetti

pavetti@cbpp.org www.cbpp.org 202.408.1080

